Technical data sheet Surge protection, arrestor, type 2



Surge arrestor, 1-pole + NPE with remote signalling



V 20-C/...: Surge protection device Type 2 Class C) to VDE 0675 part 6-11 (DIN EN 61643-11).

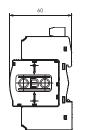


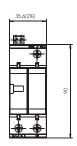
- Complete unit consisting of upper part and base, pre-mounted and ready for connection
- VDE-tested
- Suitable for TN- and TT- network systems
- Plug-in upper part; upper part can be separated from base without tools
- With remote signalling, potential-free changeover contact, for function monitoring
- Including thermal and dynamic separating device
- · With visual display of defects
- · High current conductivity and long service life
- · Marked connections

Application example: residential buildings, single-family homes

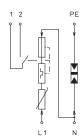








Connection options



V20-C 1+NPE+FS

Nominal voltage V	Un	230
SPD to EN 61643-11		Type 2
SPD to IEC 61643-11		Class II
Lightning protection zone LPZ		1→2
Nominal discharge current (8/20) kA	In	20
Arrestor surge current (8/20) [total] kA	Total 8/20	40
Maximum discharge current (8/20 µs) kA	I _{max}	40
Voltage protection level kV	Up	< 1,3
Response time ns	t₄	< 25
Maximum back-up fuse A		125
Temperature range °C	θ	-40-80
Division unit TE (17.5 mm)		2
Protection rating		IP20
Connection cross-section rigid mm ²		2,5-35
Connection cross-section, multi-wire mm ²		2,5-35
Connection cross-section, flexible mm ²		2,5-25